

0

JULY

AUG

SEPT

OCT

NOV

DEC

JAN

FEB

MAR

APR

JUNE

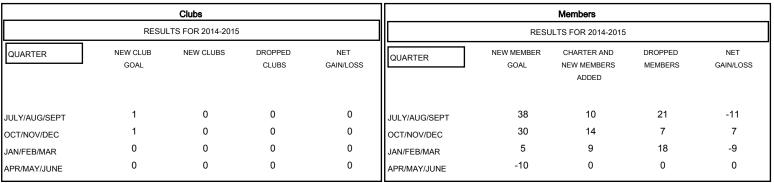
MAY


MONTHLY MEMBERSHIP PROGRESS REPORT

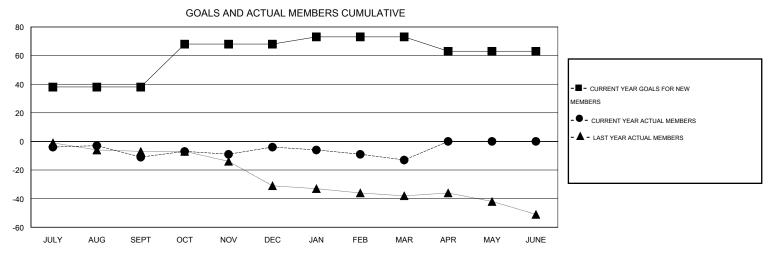
District 28 U

Results as of: 3/31/2015









DROPPED CLUBS: 0		15 CLUBS OF 34 ADDED 1 OR MORE NEW MEMBERS	GENDER DISTRIBUTION MALE 415 (74.51%)		
DROPPED MEMBERS			FEMALE	142 (25.49%)	
DECEASED	8	ASSESSMENT DATA			444
CLUB CANCELLED	0				111
OTHER	38		HEAD OF HOUSEHOLD		55
TOTAL	46		NON-HEAD OF HOUSEHOL	D	56